

#### INTERIM FINANCIAL RESULTS BRIEFING

November 14th 2011

THK CO., LTD.

President & CEO

AKIHIRO TERAMACHI

This presentation material contains forward looking statements that reflect the Company's business plans, performance projections, and strategic forecasts. Such statements are based on information currently available to the Company. However, changes in the operating environment may cause actual results and achievements to differ from those anticipated in this corporate presentation material. Also, please let you know that this presentation material includes reference information that are not exactly accounts indication matters.



# 1. Financial Results 1st Half of Fiscal Year ending March 2012

## **Financial Highlights**



#### Net sales increased by 12.0% from the previous year to 103.2 billion yen

- While in Japan demand related to electronics and other industries showed signs of weakness into the latter part of the fiscal 2011 first half, we achieved a steady sales growth for the first half under review on the back of strong demand during the former part of the period
- As machinery demand continued to grow in emerging countries, having spillover effects not only on China and Taiwan but also on Europe and the U.S., we attained increased sales in different regions around the world in a steady manner

#### Operating Income increased by 30.3% from the previous year to 12.4 billion yen

- Volume effect due to increased sales
- Promotion P25 Project
- Negative impact by appreciation of the yen
- Fixed costs increased due to higher capacity utilization

#### Both net sales and operating income were roughly in line

- Both net sales and operating income were roughly in line with the forecast announced in May 2011 to net sales 103.0 billion yen and operating income of 12.5 billion yen
- Foreign exchange loss amounted to 3.7 billion yen due to the yen's appreciation in the latter part of the period, resulting in ordinary income and net income falling short of the original plan levels, respectively

#### **Consolidated Subsidiaries Added**



#### (1) NIPPON SLIDE CO., LTD.

Location: Tokyo, Japan

**Business: Products and supplies slide rails** 



#### (2) THK MANUFACTURING OF VIETNAM CO., LTD

Location: Bac Ninh, Vietnam

**Business: Products slide rails** 



#### (2) THK RHYTHM CHANGZHOU CO.,LTD.

Location: Changzhou, China

**Business: Products automotive parts** 



#### (4) THK RHYTHM MALAYSIA Sdn. Bhd.

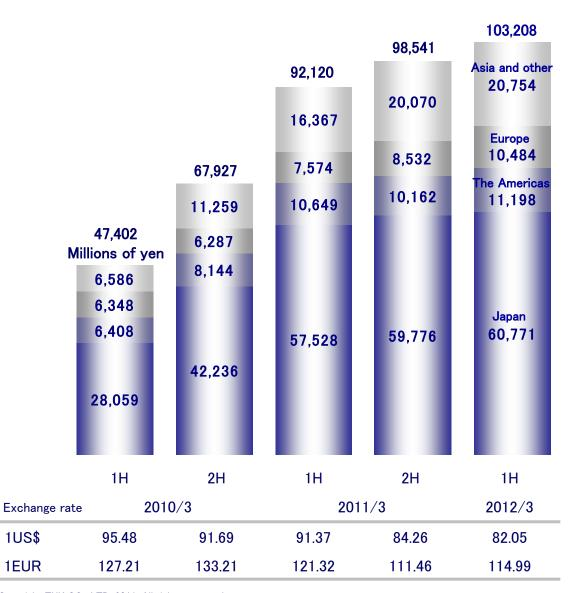
Location: Penang, Malaysia

**Business: Products automotive parts** 



#### **Trend in Net Sales**





Asia and other(Up 26.8%)				
South Korea	Down	4.5 %		
Taiwan	Up	35.8 %		
China (Industrial Equipment)	Up	43.3 %		

Europe (Up 38.4%)		
Machine tools	Up	88.0 %
General machinery	Up	45.7 %
Electronics	Up	23.6 %

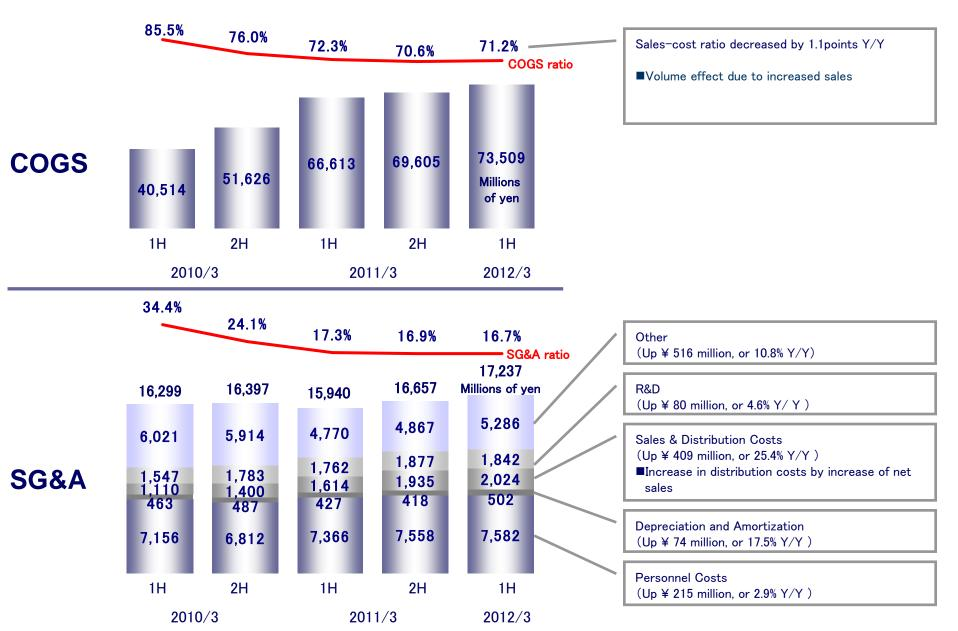
The Americas (Up 5.2%)		
Machine tools	Up	21.8 %
General machinery	Up	0.4 %
Electronics	Up	13.7 %

Japan (Up 5.6%)		
Machine tools	Up	41.2 %
General machinery	Up	1.9 %
Electronics	Down	6.9 %

<sup>\*</sup>Geographic sales is based on where our customers are located.

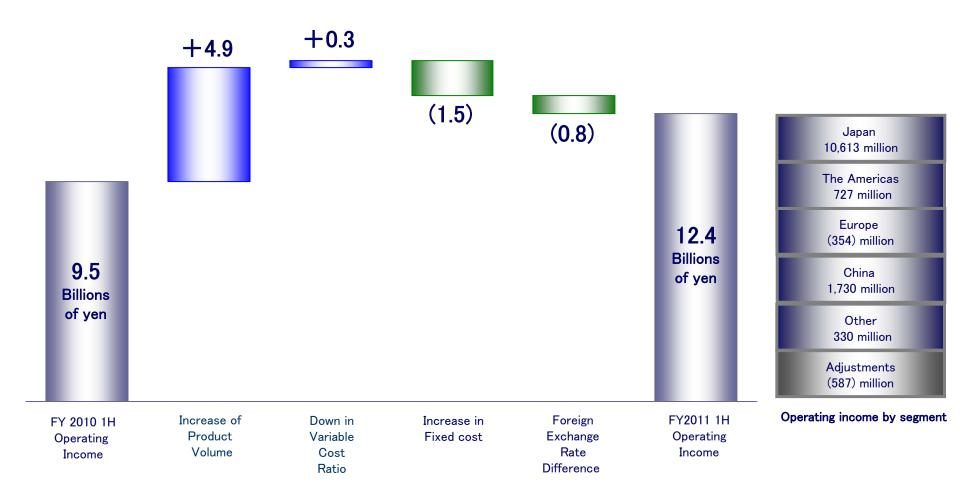
#### Trends in COGS and SG&A





# **Operating Income - Cause of Change -**





#### Trends in Assets, Liabilities and Net Assets



■Cash and Cash in Account: Up ¥ 1,252 million from previous period

Cash Flows from Operating Activities: ¥ 5.881 million

Cash Flows from Investing Activities: ¥ (3.458) million

Cash Flows from Financing Activities: ¥ (1.754) million

Foreign Currency Translation Adjustments on Cash and Cash Equivalents :

¥ 314 million

Newly consolidated subsidiaries : ¥ 270 million

Accounts Receivable: Up ¥ 4,133 million from previous period

- →Increase of net sales
- →Number of months' sales receivables: Previous period 3.6 month This period 3.5 month
- ■Inventories: Up ¥ 501 million from previous period
- →Number of months' sales in inventory:

  Previous period: 1.7 month

  This period: 1.6 month
- ■Property , Plant and Equipment:
   Up ¥ 2,632 million from previous period
   →CAPEX: ¥ 6,251 million
   Depreciation: ¥ 5,011 million
- ■Intangible Assets: Up ¥ 896 million from previous period
- ■Investment and Other:

  Down ¥ 4,081 million from previous period

  →Decrease in insurance funds

Total Assets 284,884 millions of yen

(Up ¥ 5,115 million from previous period)

Current Assets 197,334

Up ¥ 5,668 million from previous period

Fixed Assets 87,550

Down ¥ 552 million from previous period

Liabilities 108,724

Down ¥ 3,107 million from previous period

Net Assets 176,160

Up ¥ 8,223 million from previous period

- Current Liabilities: Down ¥ 1,657 million from previous period
- Accounts Payable: Up ¥ 2,574 million from previous period
- →Purchasing increase because of sales increase
- →Number of months' notes payable: Previous period: 2.0 month This period: 2.0 month
- ■Income Taxes Payable: Down ¥ 3,685 million from previous period
- Long-term Liabilities: Down ¥ 1,450 million from previous period
- →Decrease in reserve for employees' retirement benefits

- ■Net Income: ¥ 6.111 million
- Foreign Currency Translation Adjustment: Up ¥ 2.917 million from previous period

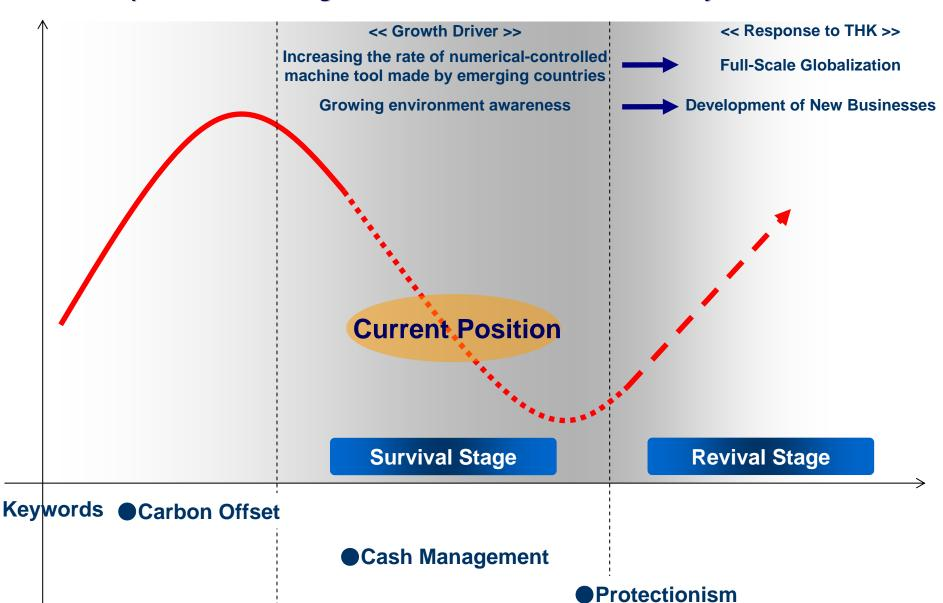


# 2. Current Management Environment and Our Strategy

# **Current Management Environment**



Demand expands in a mid/long term. But a careful steer is necessary for the short term.



### **Management Target**



Full-Scale Globalization

Overseas Market: Full-scale globalization

Overseas Sales: ¥150 billion

Overseas Sales Ratio: 50%

**Expansion of Business Areas** 

Consolidated Net Sales: ¥300 billion

**Operating Margin: 20%** 

**ROA: 15%** 

Domestic Market: Full-scale operation

in the consumer products area

China

Domestic Sales: ¥150 billion

# **Development of New Businesses**



# 3. Development of New Businesses

## **Development of New Business Areas**



#### **Expansion from Capital Goods into Consumer Goods**

# **Capital Goods**

Machine Tools
Chip Mounting Machines
Injection Molding Machines
Industrial Robot
Semiconductor Production Equipment
LCD Production Equipment



Automotive Parts
Seismic Isolation Device
Consumer Electronics
Servo-control Technology

Consumer Goods

# Expand consumer goods considering environmental protection

#### FAI Division (Future Automotive Industry)

- Develops and supplies key automotive components that enhance automobile safety
- Other transportation equipment-related businesses



#### ACE Division (Amenity Creation Engineering)

- Develops and supplies seismic isolation devices and damping systems that help ensure housing safety
- Support the home automation



#### IMT Division (Innovated Mechatronics Technology)

- Supplies unit products customized to each customer's needs
- Develops and supplies electric actuator series that address customers' general-purpose needs
- Developing next-generation robot-related products that are projected to expand in that future



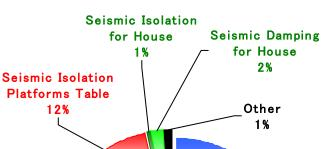
### **Development of ACE Division**

# The Mark of Linear Motion

# **New Seismic Isolation Platforms Table TGS**

Damping function added to conventional products





**Orders** 

Up 72% from

previous year

Seismic Isolation and Damping for House
Being adopted by a steadily increasing

number of buildings





ACE Division Orders User Breakdown FY2011 1H

Seismic Damping for Building 12%

#### **New Vibration Damper**

Higher damping performance compared with previous products



Seismic Isolation for Building -72%

## **Seismic Isolation Systems**

Being adopted by a steadily increasing number of buildings



## **Development of IMT Division**



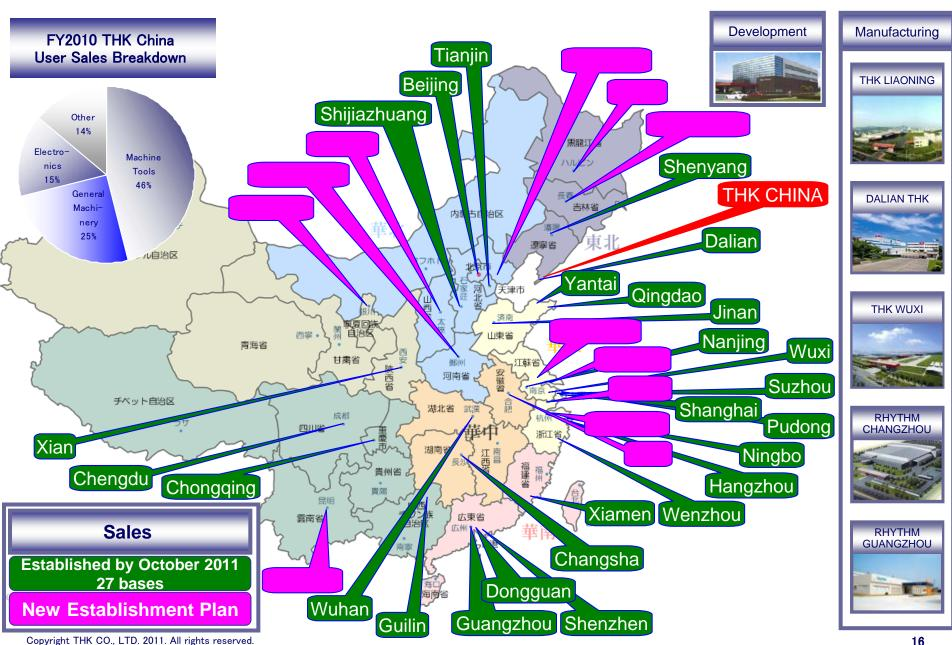




# 4. Full-Scale Globalization

## Sales, Manufacturing and Development **Network in China**





## **Enhancement of the Global Manufacturing Structure**



THK Manufacturing of America (USA)



THK RHYTHM NORTH AMERICA (USA)



SAMICK THK (KOR)



SAMICK THK (DALSEONG) (KOR)



THK RHYTHM CHANGZHOU (CHN)





THK Manufacturing of Ireland (IRL)



THK MANUFACTURING OF VIETNAM (VNM)



THK RHYTHM
THAILAND (THA)



THK RHYTHM MALAYSIA (MYS)



DALIAN THK (CHN)



THK MANUFACTURING OF CHINA (WUXI) (CHN)



THK MANUFACTURING OF CHINA (LIAONING) (CHN)



THK RHYTHM GUANGZHOU (CHN)



Copyright THK CO., LTD. 2011. All rights reserved.



# 5. About THK's BCP

## Post-March 11 Earthquake Actions (1)



Friday, March 11	<ul> <li>➤ The Great East Japan Earthquake occurs</li> <li>➤ A temporary task force, headed by Risk Management Division as secretariat, is set up</li> <li>➤ THK starts to check the status of damage incurred by its factories, sales operations and suppliers/customers and to provide information to persons involved and to arrange power generators</li> </ul>
Saturday, March 12	<ul> <li>A formal task force is set up, holding a response meeting twice a day thereafter</li> <li>Establishment of support system/support route and secure of charter truck for implemented for Earthquake-affected factories</li> <li>Earthquake-unaffected factories begin shipments of emergency relief goods to Yamagata plant and THK INTECHS Sendai plant</li> <li>THK completes checking the safety of employees of earthquake-affected factories and sales offices</li> <li>Arrangement of survey meters is commenced</li> <li>The Effects of the Great East Japan Earthquake on THK Production Division (Japanese language version) is presented on the company's official website (update conducted twice a day thereafter)</li> </ul>
Sunday, March 13	<ul> <li>➤ The Effects of the Great East Japan Earthquake on THK Production Division (English language version) is presented on the company's official website (update conducted twice a day thereafter)</li> <li>➤ In response to the earthquake disaster and a nuclear power plant accident, THK issues an evacuation instruction to its employees and their family members as well as to its related company employees and their family members</li> <li>⇒ To continue operations, Sendai branch staff are assigned to Yamagata plant and Hitachi branch staff to Ueno branch to commence preparing for operations</li> </ul>
Monday, March 14	<ul> <li>➤ Establishment of the flexible attendance and production system to address planned power outages</li> <li>➤ THK instructs the company's offices/factories located north of the Kanto region to offer cooperation to the power saving efforts</li> <li>➤ Head office and Technology Center staff members totaling 80 are transferred to Gifu plant for the purpose of diversifying some of the head office functions</li> <li>• Operations are commenced immediately on March 14 before finishing on April 16</li> <li>• The task force is held through teleconference between head office and head office Gifu branch office</li> <li>➤ Restoration activities commenced for Yamagata plant, Kofu plant and THK INTCHS Sendai plant</li> </ul>

[Head office Gifu branch office]



Tuesday, March 15 >THK begins the installation of survey meters at all THK factories
A nuclear radiation level check starts to be conducted thereafter for all goods shipped from the company's individual factories

THK's non-consolidated production volume in March reached the second-highest level on record

## Post-March 11 Earthquake Actions (2)



#### **End-March**

- >THK creates spaces also within Nagoya branch for supplementary staff from the head office and the Technology Center to engage in duties
- A list of documents and files to be carried in an emergency is prepared by those staff members remaining at the head office and Technology Center
  - ⇒ Completed head office transferred system is established
- ➤ Arrangement of backup platform related to IT is completed

#### June

- > Daylight Saving Time (work hours: from 7:30 to 16:30) is introduced (implementation period: from June 1 to September 30)
- Private power generators becomes operational in Yamagata plant (1,000 kW x 2)
- >The head office servers are transferred to the data center in Mitaka
- >Increased redundancy of mailing system by clustering
  - ⇒ All mails are backed up

#### **August**

> THK's global backbone servers are transferred, respectively:

Live server: Toyo-cho (building with quake-resistant ) ⇒ Mitaka (building with isolation, capable continuous operation even during rotating power outages)

Backup server: Osaka (building with quake-resistant) ⇒ Kobe (building with damping system)

- Capacity is boosted significantly for both servers
  - **⇒** Backup server ability is enhanced more than former live server:
- A backup platform is constructed with regard to head office, Technology Center and sales office servers

#### Other

# Expansion of BCP platform

- Documents related to BCP is reexamined
- Contents of coping with tsunami is added
- Contents of transferring head office functions is added
- Satellite phone is introduced at all domestic offices/factories including group companies
- ➤ Use test of equipment for emergency is implemented (power generator, stretcher, portable toilets, etc.)

## [Preparations for transferring head office functions to Nagoya branch]

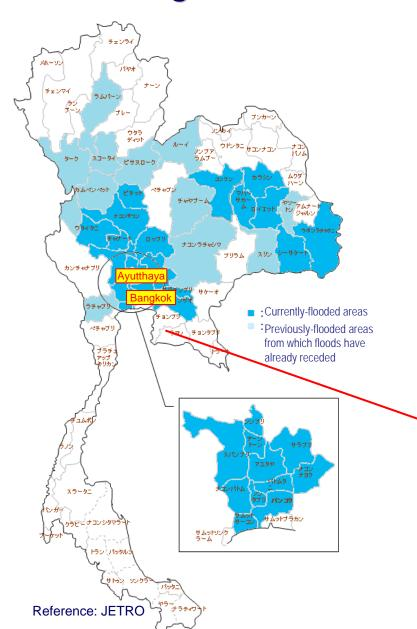


#### [Yamagata plant private power generator building]



## No Direct Damage from the Flooding in Thailand





#### THK RHYTHM (THAILAND) CO., LTD.



- > THK RHYTHM (THAILAND)'s factory buildings located 100 kilometers away from Bangkok, and lying far from the flooded-areas, are currently free from any direct damage from the floods
- > Being situated at an altitude over 100 meters above sea level, these buildings are highly unlikely to suffer any direct damage in coming months

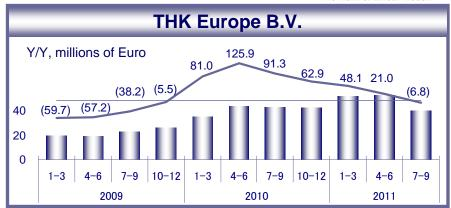


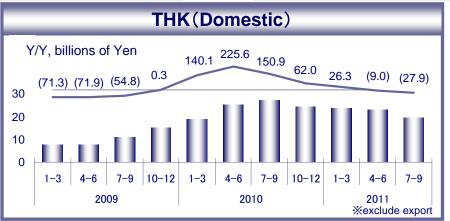
# 6. Fiscal Year Ending March 2012 Financial Forecast

### **Orders Received by Region**

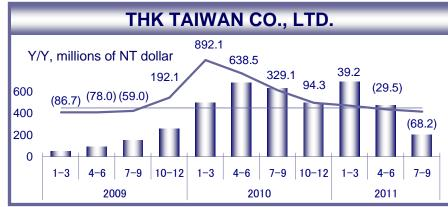












# **Financial Forecast (Consolidated)**



_	2012.3 FY		2012.3 1H	2011.3 FY
	(Revised Nov. Forecast)	(May Forecast)	(Result)	(Result)
Net Sales	190,000	215,000	103,208	190,661
Y/Y	-0.3%	+12.8%	+12.0%	+65.3%
Operating Income	18,500	29,000	12,461	21,844
Y/Y	-15.3%	+32.8%	+30.3%	_
Ordinary Income	15,000	29,400	9,454	21,631
<b>Y/Y</b>	-30.7%	+35.9%	+8.0%	_
Net Income	9,500	19,500	6,111	13,959
Y/Y	-31.9%	+39.7%	+7.1%	_

# **Financial Forecast (Unconsolidated)**

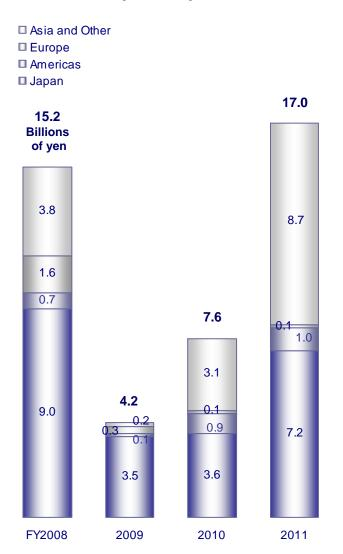


_	2012.3 FY		2012.3 1H	2011.3 FY
	(Revised Nov. Forecast)	(May Forecast)	(Result)	(Result)
Net Sales	123,500	144,000	72,589	133,691
Y/Y	<i>-7.6%</i>	+7.7%	+11.8%	+87.6%
Operating Income	13,300	18,800	9,627	17,118
Y/Y	-22.3%	+9.8%	+24.2%	_
Ordinary Income	9,700	18,800	6,138	16,846
<b>Y/Y</b>	-42.4%	+11.6%	-11.5%	_
Net Income	5,700	11,400	3,523	10,683
Y/Y	-46.6%	+6.7%	-19.0%	-

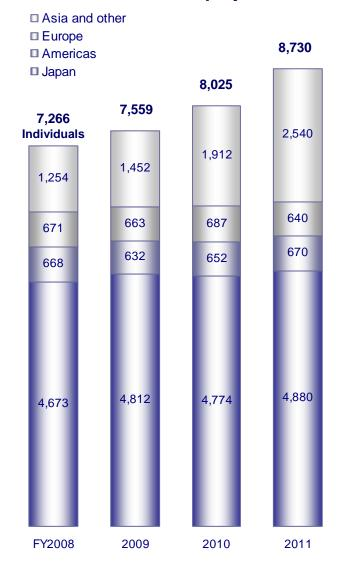
# **Capital Expenditure and Number of Employees Forecast**



#### **Capital Expenditures**

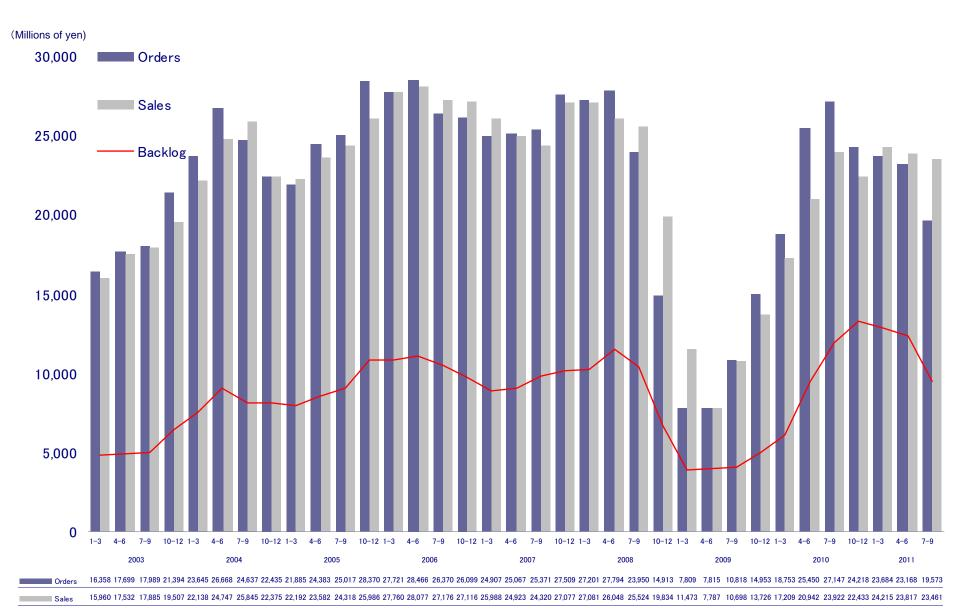


#### **Number of Employees**



# Support Statement –Trends in orders, sales and backlog (domestic·unconsolidated) –





6,420 6,587 6,691 8,578 10,084 12,005 10,797 10,857 10,551 11,352 12,052 14,436 14,398 14,787 13,981 12,964 11,883 12,027 13,078 13,511 13,631 15,378 13,804 8,883 5,219 5,247 5,367 6,594 8,138 12,645 15,870 17,655 17,124 16,475 12,587

# **Support Statement -Trends in orders classified by industry (unconsolidated)-**



